

22-23 Climate Survey for Parents/Guardians

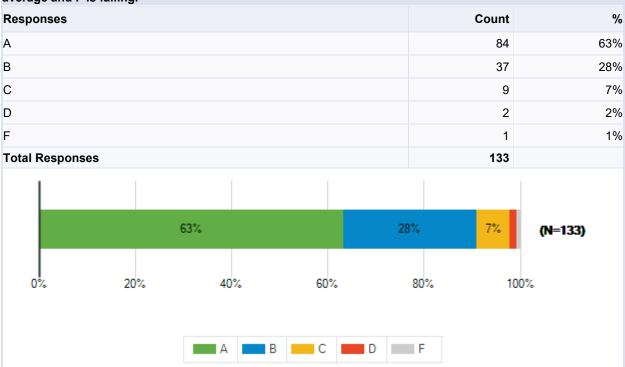
Survey Results

Lindsey Elementary

Lamar Consolidated ISD February 1 - 22, 2023



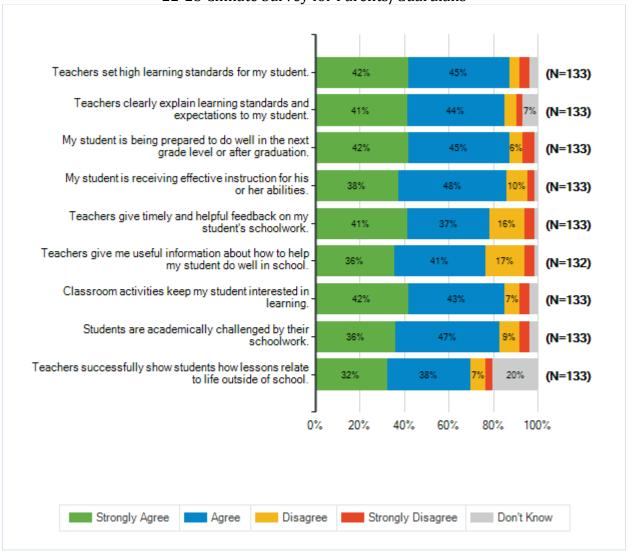
Students receive grades of A, B, C, D or F to report the quality of their work. What grade would you give the overall quality of the education at your student's school? On this scale, A represents outstanding, C is average and F is failing.



How strongly do you agree or disagree with each of the following statements?

Below are statements about the quality of education your student receives at this school. As you respond, please think about your experiences this school year.

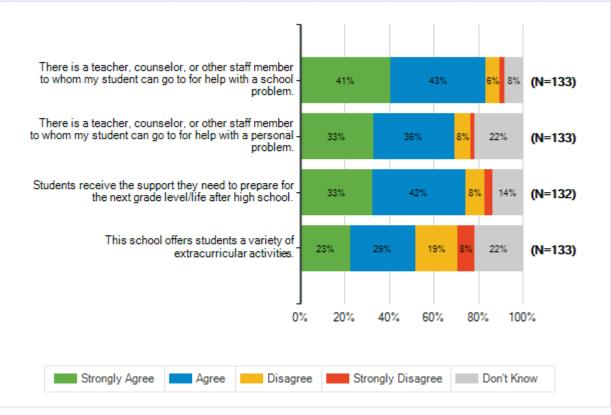
		Strongly Agree	Agree	Disagree	Strongly Disagree	Don't Know	Total Responses
	Teachers set high learning	56	60	6	6	5	
(a)	standards for my student.	42%	45%	5%	5%	4%	133
	Teachers clearly explain	55	58	7	4	9	
(b)	learning standards and expectations to my student.	41%	44%	5%	3%	7%	133
	My student is being prepared	56	60	8	7	2	
(c)	to do well in the next grade level or after graduation.	42%	45%	6%	5%	2%	133
	My student is receiving	50	64	13	4	2	
(d)	effective instruction for his or her abilities.	38%	48%	10%	3%	2%	133
	Teachers give timely and	55	49	21	6	2	
(e)	helpful feedback on my student's schoolwork.	41%	37%	16%	5%	2%	133
	Teachers give me useful	47	54	23	6	2	
(f)	information about how to help my student do well in school.	36%	41%	17%	5%	2%	132
	Classroom activities keep my	56	57	9	6	5	
(g)	Classroom activities keep my student interested in learning.	42%	43%	7%	5%	4%	133
	Students are academically	48	62	12	6	5	
(h)	challenged by their schoolwork.	36%	47%	9%	5%	4%	133
	Teachers successfully show	43	50	9	4	27	
(i)	students how lessons relate to life outside of school.	32%	38%	7%	3%	20%	133



How strongly do you agree or disagree with each of the following statements?

Below are statements about the support students receive at school. As you respond, please think about your experiences this school year.

		Strongly Agree	Agree	Disagree	Strongly Disagree	Don't Know	Total Responses
	There is a teacher, counselor, or other staff member to	54	57	8	3	11	
(a)	whom my student can go to for help with a school problem.	41%	43%	6%	2%	8%	133
	There is a teacher, counselor, or other staff member to	44	48	10	2	29	
(b)	whom my student can go to for help with a personal problem.	33%	36%	8%	2%	22%	133
	Students receive the support they need to prepare for the	43	55	11	5	18	
(c)	next grade level/life after high school.	33%	42%	8%	4%	14%	132
	This school offers students a	30	39	25	10	29	
(d)	variety of extracurricular activities.	23%	29%	19%	8%	22%	133

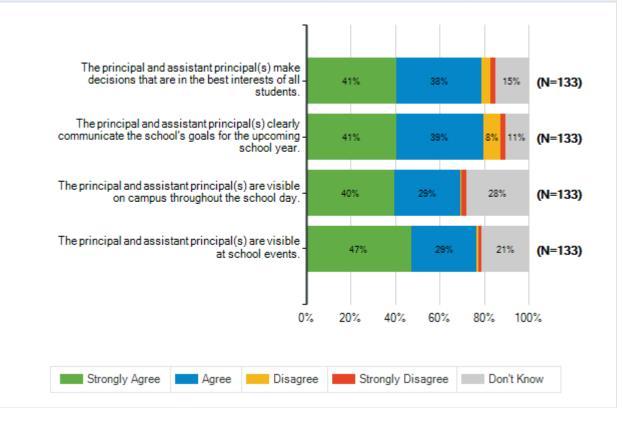


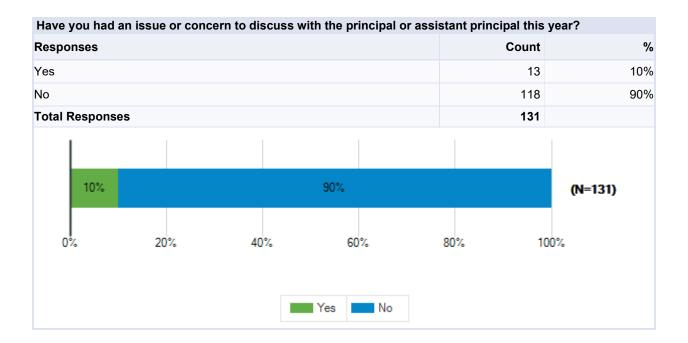
How strongly do you agree or disagree with each of the following statements? Below are statements about the support students receive at school. As you respond, please think about your experiences this school year. **Strongly** Strongly Total Agree Disagree **Don't Know** Disagree Responses **Agree** 42 70 6 4 11 My student receives support (a) that addresses his or her 133 32% 53% 5% 3% 8% individual needs. 2 3 62 59 6 (b) My student's teacher(s) is/are available when needed. 132 47% 5% 2% 2% 45% My student is able to 56 58 10 3 6 (c) complete all of his/her assignments in a timely 133 42% 2% 5% 44% 8% manner. My student receives support that addresses his or her (N=133) 32% individual needs. My student's teacher(s) is/are available when needed. 47% 45% (N=132)My student is able to complete all of his/her 42% 44% (N=133)assignments in a timely manner. 0% 20% 40% 60% 80% 100% Strongly Disagree Strongly Agree Agree Disagree Don't Know

How strongly do you agree or disagree with each of the following statements?

Below are statements related to the principal and assistant principals. As you respond, please think about your experiences this school year.

		Strongly Agree	Agree	Disagree	Strongly Disagree	Don't Know	Total Responses
	The principal and assistant principal(s) make decisions	54	51	5	3	20	
(a)	that are in the best interests of all students.	41%	38%	4%	2%	15%	133
	The principal and assistant principal(s) clearly	54	52	10	3	14	
(b)	communicate the school's goals for the upcoming school year.	41%	39%	8%	2%	11%	133
	The principal and assistant principal(s) are visible on	53	39	1	3	37	
(c)	campus throughout the school day.	40%	29%	1%	2%	28%	133
	The principal and assistant	63	39	1	2	28	
(d)	principal(s) are visible at school events.	47%	29%	1%	2%	21%	133



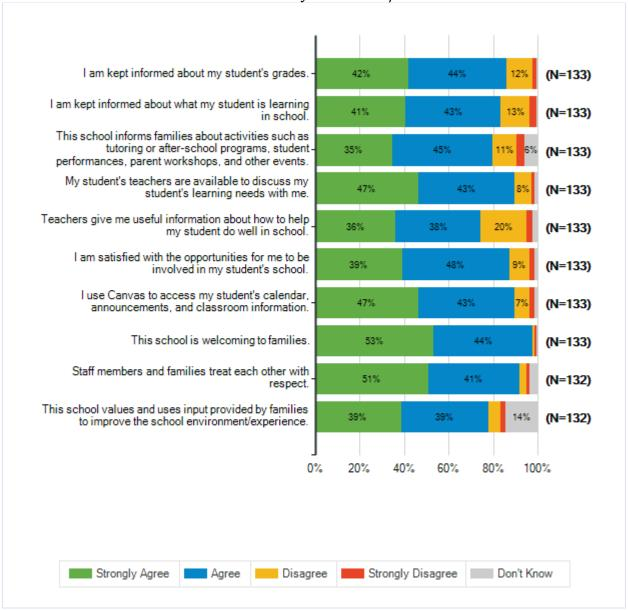


	, ,	Strongly	Agree	h a school ad Disagree	Strongly	Don't Know	Total
		Agree 4	8	1	Disagree 0	0	Responses
3)	he or she was available to						13
a)	talk to you.	31%	62%	8%	0%	0%	13
	he or she was courteous	4	3	2	3	1	
b)	and listened to your concerns.	31%	23%	15%	23%	8%	13
	he or she responded to	4	4	2	3	0	
c)	your concerns in a professional manner.	31%	31%	15%	23%	0%	13
	ha ay aha yasahiad yayu	4	3	3	2	1	
d)	he or she resolved your concerns.	31%	23%	23%	15%	8%	13
	he or she wa	as available ti	o taik to you	31%	62%	8% (N=13)
	he or she wa	as available t	o talk to you	31%	62%	8% (N=13)
	he or she was court	teous and list	ened to your _ concerns.	31%	23% 15%	23% 8% (N=13)
	he or she respon		oncerns in a onal manner.	31%	31% 159	23% (N=13)
	he or sh	e resolved yo	ur concerns	31%	23% 23%	15% 8% (N=13)
			ر %0	20% 4	40% 60%	80% 100%	
			0.4				

How strongly do you agree or disagree with each of the following statements?

Below are statements about the relationship between you and your student's school. As you respond, please think about your experiences this school year.

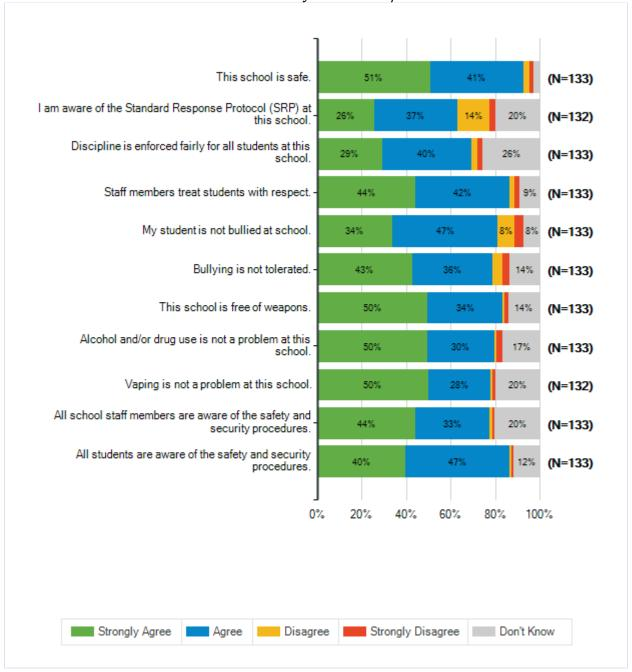
		Strongly Agree	Agree	Disagree	Strongly Disagree	Don't Know	Total Responses
	I am kept informed about my	56	58	16	2	1	
(a)	student's grades.	42%	44%	12%	2%	1%	133
,, ,	I am kept informed about	54	57	17	4	1	
(b)	what my student is learning in school.	41%	43%	13%	3%	1%	133
	This school informs families about activities such as tutoring or after-school	46	60	14	5	8	
(c)	programs, student performances, parent workshops, and other events.	35%	45%	11%	4%	6%	133
	My student's teachers are	62	57	10	2	2	
(d)	available to discuss my student's learning needs with me.	47%	43%	8%	2%	2%	133
	Teachers give me useful	48	51	27	4	3	
(e)	information about how to help my student do well in school.	36%	38%	20%	3%	2%	133
	I am satisfied with the	52	64	12	3	2	
(f)	opportunities for me to be involved in my student's school.	39%	48%	9%	2%	2%	133
	I use Canvas to access my	62	57	9	3	2	
(g)	student's calendar, announcements, and classroom information.	47%	43%	7%	2%	2%	133
	This asked is waleswing to	71	59	1	1	1	
(h)	This school is welcoming to families.	53%	44%	1%	1%	1%	133
	Staff members and families	67	54	4	2	5	
(i)	treat each other with respect.	51%	41%	3%	2%	4%	132
	This school values and uses input provided by families to	51	52	7	3	19	
(j)	improve the school environment/experience.	39%	39%	5%	2 1 2% 1 3% 1 3% 1 5 8 4% 6 2 2 2% 2 4 3 3% 2 2% 2 2% 2 1 1 1 1 1% 1 1% 1 1% 1 1%	14%	132



How strongly do you agree or disagree with each of the following statements?

Below are statements related to safety and behavior. As you respond, please think about your experiences this school year.

Don't Know 4 3% 26 20%	Total Responses
3%	
26	
20%	
	132
34	
26%	133
12	
9%	133
10	
3%	133
18	
14%	133
19	
14%	133
22	
17%	133
26	400
20%	132
27	
20%	133
16	
12%	133
220 112 113 114 114 115 115 116 116 116 116 116 116 116 116	6% 2 % 0 % 8 4% 9 4% 2 7% 6 0% 7

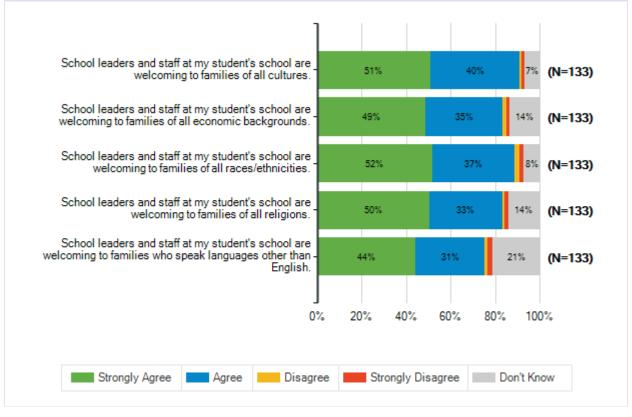


How strongly do you agree or disagree with each of the following statements? Below are statements related to how the school is managed. As you respond, please think about your experiences this school year. **Strongly** Strongly Total Agree Disagree **Don't Know** Disagree Responses **Agree** 76 52 2 2 1 133 (a) My student's school is clean. 57% 39% 2% 1% 2% 63 51 6 1 12 (b) My student has the resources needed for classes. 133 47% 5% 1% 9% 38% My student's school is well-74 51 2 1 5 maintained, with working air (c) conditioning and heat, 133 2% 4% 56% 38% 1% adequate lighting, and wellkept grounds. My student's school is clean. 57% (N=133)My student has the resources needed for classes. 47% 38% 9% (N=133)My student's school is well-maintained, with working air conditioning and heat, adequate lighting, and-56% 38% (N=133)well-kept grounds. 0% 20% 40% 60% 80% 100% Strongly Disagree Strongly Agree Agree Disagree Don't Know

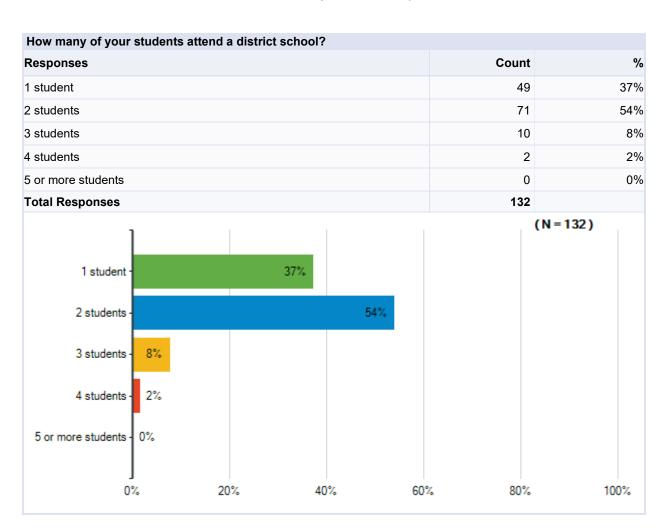
Culture and ClimateThinking about Lindsey Elementary , how strongly do you agree or disagree with each of the following statements?

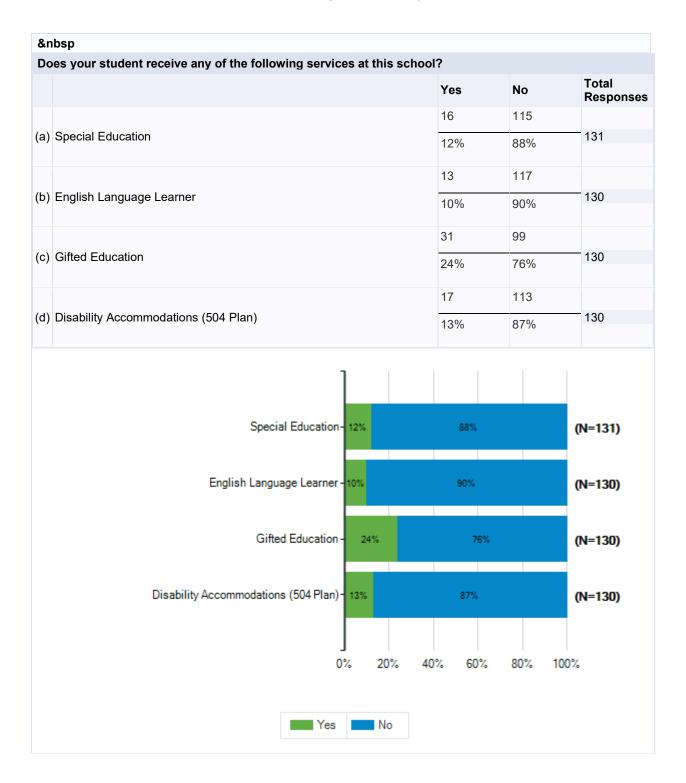
Culture and ClimateThinking about Lindsey Elementary , how strongly do you agree or disagree with each of the following statements?

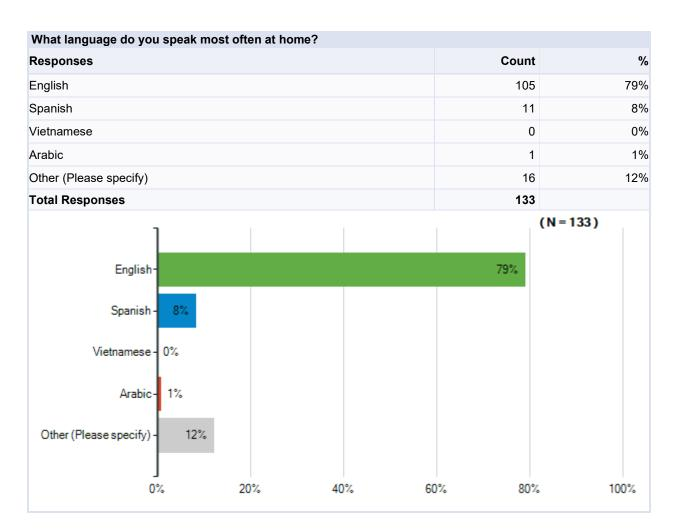
		Strongly Agree	Agree	Disagree	Strongly Disagree	Don't Know	Total Responses
	School leaders and staff at my student's school are	68	53	1	2	9	
(a)	welcoming to families of all cultures.	51%	40%	1%	2%	7%	133
	School leaders and staff at my student's school are	65	46	2	2	18	
(b)	welcoming to families of all economic backgrounds.	49%	35%	2%	2%	14%	133
	School leaders and staff at my student's school are	69	49	3	2	10	
(c)	welcoming to families of all races/ethnicities.	52%	37%	2%	2%	8%	133
	School leaders and staff at my student's school are	67	44	1	2	19	
(d)	welcoming to families of all religions.	50%	33%	1%	2%	14%	133
	School leaders and staff at my student's school are	59	41	2	3	28	
(e)	welcoming to families who speak languages other than English.	44%	31%	2%	2%	21%	133



Pre-Kindergarten 10 8 Kindergarten 21 16 Grade 1 19 15 Grade 2 24 18 Grade 3 22 17 Grade 4 14 11 Grade 5 21 16 Grade 6 0 0 Grade 7 0 0 Grade 8 0 0 Grade 9 0 0 Grade 10 0 0 Grade 11 0 0	Responses		Count	%
Kindergarten 21 166 Grade 1 19 15 Grade 2 24 18 Grade 3 22 17 Grade 4 14 11 Grade 5 21 166 Grade 6 0 0 0 Grade 7 0 0 0 Grade 8 0 0 0 Grade 9 0 0 0 Grade 10 0 0 0 Grade 11 0 0 0 Total Responses 131 Pre-Kindergarten Grade 1 15% 18% 18% 16% 18% 18% 18% 18% 18% 18% 18% 18% 18% 18			10	8%
Grade 1 19 15 Grade 2 24 18 Grade 3 22 17 Grade 4 11 11 Grade 5 21 16 Grade 6 0 0 0 Grade 7 0 0 0 Grade 8 0 0 0 Grade 9 0 0 0 Grade 10 0 0 Grade 11 0 0 0 Grade 12 0 0 0 Total Responses 131 Pre-Kindergarten Grade 1 15% Grade 2 15% Grade 5 15% Grade 6 0% Grade 7 0% Grade 8 0% Grade 9 0% Grade 10 10% Grade 11 10% Grad				16%
Grade 2 24 18 Grade 3 22 17 Grade 4 14 11: Grade 5 21 16: Grade 6 0 0 0 0 Grade 7 0 0 0 Grade 8 0 0 0 Grade 9 0 0 0 Grade 10 0 0 Grade 11 0 0 0 Grade 12 0 0 0 Total Responses 131 Pre-Kindergarten Kindergarten Grade 1 15% Grade 2 15% Grade 5 16% Grade 5 17% Grade 1 17% Grade 1 1 17% Grade 5 16% Grade 5 17% Grade 6 0% Grade 7 0% Grade 9 0% Grade 10 0% Grade 11 0%	-			15%
Grade 3 22 17 Grade 4 14 11 Grade 5 21 16 Grade 6 0 0 0 Grade 7 0 0 0 Grade 8 0 0 0 Grade 9 0 0 0 Grade 10 0 0 Grade 11 0 0 0 Grade 12 0 0 0 Total Responses 131 Pre-Kindergarten 8				
Grade 4 14 11' Grade 5 21 16' Grade 6 0 0 0 Grade 7 0 0 0 Grade 8 0 0 0 Grade 9 0 0 0 Grade 10 0 0 Grade 11 0 0 0 Grade 12 0 0 0 Total Responses 131 Pre-Kindergarten-Kindergarten-Grade 1 15'% Grade 2 18'% Grade 4 11'* Grade 5 15'% Grade 6 0'% Grade 6 0'% Grade 7 0'% Grade 8 0 0% Grade 9 00% Grade 10 0 0 Grade 10 0 0 Kindergarten-Grade 5 16'% Grade 6 0 0% Grade 7 00% Grade 10 0 0% Grade 10 0 0% Grade 10 0 0% Grade 10 0 0% Grade 11 0 0% Grade 11 0 0%				
Grade 5 Grade 6 Grade 7 O Grade 8 O Grade 9 O Grade 10 Grade 11 O Grade 12 O Total Responses Pre-Kindergarten Kindergarten Kindergarten Kindergarten Grade 2 Grade 3 Grade 4 Grade 5 Grade 6 Grade 7 O Grade 10 O Kindergarten Grade 5 Grade 6 Grade 7 O Kindergarten Grade 5 Grade 6 Grade 7 O Kindergarten Grade 7 O Kindergarten Grade 8 O Kindergarten Grade 9 O Kindergarten Grade 9 O Kindergarten Grade 10 O Kindergarten Grade 10 O Kindergarten Grade 3 O Grade 4 Grade 5 Grade 6 Grade 7 O Kindergarten O				
Grade 6 Grade 7 Grade 8 Grade 9 Grade 10 Grade 11 Grade 12 Total Responses 131 Pre-Kindergarten Kindergarten Grade 1 Grade 2 Grade 3 Grade 4 Grade 5 Grade 4 Grade 5 Grade 6 Grade 7 Grade 8 Grade 7 Grade 1 Grade 9 O' Grade 10				
Grade 7 Grade 8 Grade 9 Grade 10 Grade 11 Grade 12 Total Responses 131 Pre-Kindergarten-Kindergarten-Kindergarten-Grade 1-15% Grade 2-15% Grade 4-15% Grade 4-11% Grade 5-16% Grade 6-0% Grade 7-0% Grade 8-0% Grade 9-0% Grade 10-0% Grade 10-0% Grade 11-0%				
Grade 9 0 0 0 0 0 0 0 0 0 0 0 0 0 0 0 0 0 0				0%
Grade 9 0 0 0 0 0 0 0 0 0 0 0 0 0 0 0 0 0 0				0%
Grade 10 0 0 0 0 0 0 0 0 0 0 0 0 0 0 0 0 0 0	Grade 8		0	0%
Grade 11 0 0 0 0 0 0 0 0 0 0 0 0 0 0 0 0 0 0	Grade 9		0	0%
Grade 12 0 0 0 Total Responses 131 Pre-Kindergarten	Grade 10		0	0%
Total Responses 131 Pre-Kindergarten-Kindergarten-Grade 1-15% Grade 2-18% Grade 3-17% Grade 4-11% Grade 5-16% Grade 6-Grade 7-Grade 8-0% Grade 9-0% Grade 10-0% Grade 11-0%	Grade 11		0	0%
Pre-Kindergarten - 8% Kindergarten - 16% Grade 1 - 15% Grade 2 - 18% Grade 3 - 17% Grade 4 - 11% Grade 5 - 16% Grade 6 - 0% Grade 7 - 0% Grade 8 - 0% Grade 9 - 0% Grade 10 - 0% Grade 11 - 0%	Grade 12		0	0%
Pre-Kindergarten Kindergarten Grade 1 - 15% Grade 2 - 18% Grade 3 - 17% Grade 4 - 11% Grade 5 - 16% Grade 6 - 0% Grade 7 - 0% Grade 8 - 0% Grade 9 - 0% Grade 10 - 0% Grade 11 - 0%	Total Responses		131	
Grade 12 - 0%	Grade 1 - 15% Grade 2 - 18 Grade 3 - 17% Grade 4 - 11% Grade 5 - 0% Grade 7 - 0% Grade 8 - 0% Grade 9 - 0% Grade 10 - 0% Grade 11 - 0%			N = 131)
0% 20% 40% 60% 80% 100%	J			







Responses					Count		%
Mail					14		11%
Email					122		92%
Telephone					75		56%
Website					12		9%
Notices brought home by student					51		38%
In-person meetings					39		29%
Other (Please specify)					4		3%
Total Unique Responses					133		
Total Responses					317		
Mail - 11% Email -						(N = 133) 92%	
Telephone -			50	5%			
Website - 9%							
Notices brought home by student-		38%					
In-person meetings -	29%						
Other (Please specify) - 3%							

Note: Multiple answers per participant possible. Percentages added may exceed 100 since a participant may select more than one answer for this question.

40%

60%

80%

100%

20%

0%

How did you learn about this survey?							
Responses					Count		%
Email					120		90%
District All-Call system (Skylert)					2		2%
District website					1		1%
Facebook					2		2%
Twitter					0		0%
Notice brought home by student					8		6%
From another parent					0		0%
From a District employee					0		0%
Local news media (TV, radio, newspaper, website)					0		0%
Other (Please specify)					0		0%
Total Responses					133		
	1				(N = 133)	
Email						90%	
District All-Call system (Skylert)	2%						
District website-	1%						
Facebook	2%						
Twitter-	0%						
Notice brought home by student-	6%						
From another parent	0%						
From a District employee-	0%						
Local news media (TV, radio, newspaper, website)	0%						
Other (Please specify)	0%						
]	200	400		-	222	4000
0	%	20%	40%	6 6	0%	80%	100%